
Key Points: Economic Data for Market Participants and Public Officials

Ohio GFOA Annual Membership Meeting 2021

Jordan Peters







Agenda

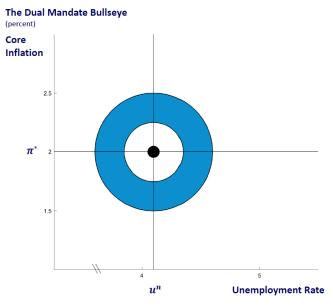
- Federal Reserve policy mandate
- Monthly economic data calendar
- Economic data releases analysis
- Available resources



Federal Reserve Dual Mandate

Maximize employment while maintaining price stability

...and moderate long-term interest rates





Current Federal Reserve Policy

- Target Federal Funds rate of 0.00-0.25%
- \$120 billion of monthly asset purchases
 - \$80 billion of U.S. Treasury purchases
 - \$40 billion of agency mortgage-backed securities



Economic Release Calendar – September 2021

Monday	Tuesday	Wednesday	Thursday	Friday	
30	31	1	2	3	
		ADP National Employment Report Construction ISM Manufacturing	Initial Claims International Trade Productivity & Costs (Revised) Manufacturing, Shipments, and Orders	Employment Situation ISM Non-Manufacturing	
6	7	8	9	10	
	CoreLogic Home Price Index		Initial Claims JOLTS	Wholesale Trade	



Economic Release Calendar – September 2021

Monday		Tuesday		Wednesday		Thursday		Friday	
Survey of Consumer Expectations		Consumer Price Index		Empire State Manufacturing Survey Imports and Exports Industrial Production and Capacity Utilization		Advance Retail Sales Business Leaders Survey Initial Claims Philadelphia Fed Manufacturing Survey		Michigan Consumer Survey (Preliminary)	
20		New Residential Construction		NAR Existing Home Sales		Chicago Fed National Activity		New Residential Sales	
Advance Durable Goods Dallas Fed Manufacturing Survey		Advance Internation Goods Consumer Confiden Richmond Fed Su	ence	Pending Home Sa	29 ales Index	Gross Domestic I Release Initial Claims	30 Project 3rd	Personal Income and Deflator Construction ISM Manufacturing Michigan Consum (Final)	g



Data in Focus for Dual Mandate

- Maximize employment
 - Employment situation
- Maintaining Price Stability
 - Consumer price index (CPI)
 - Personal consumption expenditures (PCE)
 - Preferred Federal Reserve measure



Employment Situation

- Monthly release by the U.S. Bureau of Labor Statistics
- Published the first Friday of the month at 8:30am
- Statistics from two major surveys reported
 - Household Survey (Current Population survey)
 - Establishment Survey (Current Employment Statistics survey)



Bond Market Reaction





Household Survey

- Week that contains the 12th of the month from sample of individual households
- Contains information on:
 - Labor force
 - Employment and unemployment
- Market data points
 - Unemployment rate
 - Unemployment rates by demographic groups
 - Labor force participation rate
 - Measures of labor utilization



Household Survey Analysis

- Unemployment rate headline statistic
- Drivers of change in unemployment rate
 - Healthy drivers
 - More people reporting employment
 - Growth in labor force
 - Unhealthy drivers
 - Increase in those reporting unemployment
 - Individuals leaving labor force
 - Second level of analysis labor force participation rate
 - Size of labor force
 - Third level employment to population ratio
 - Employment reporting
 - Additional level U-6 unemployment rate



Establishment Survey

- Pay period that contains the 12th of the month from sample of private and government entities
- Contains information on:
 - Employment, hours, and earnings
- Market data points
 - Jobs gained or lost
 - Changes in jobs by industry
 - Average hourly earnings
 - Average workweek
 - Revisions from previous two months



Establishment Survey





Establishment Survey Analysis

- Change in nonfarm payroll topline number
 - Job gains/losses by industry
 - Impacts of employment seasonality
 - Holiday hiring and post holiday employment reductions
 - K-12 academic year impact to begin and end summer
 - Average hourly earnings
 - Movement impacted by where jobs gains and losses occur
 - Volatile measure of wage growth



Consumer Price Index (CPI)

- Complied by Bureau of Labor Statistics
- Average change in prices basket of goods and services for urban consumers
- All Items, Food, Energy, All items less food and energy
- Basket and weighting determined consumer expenditure diaries
 - Basket can be fixed for up to two years
- Adjust other economic data series and cost of living for federal programs



Consumer Price Index (CPI)





Consumer Price Index (CPI)

Food (cereals & bakery goods, meat, poultry, fish, eggs, dairy products, beverages, fruits & vegetables, food away from home)

Energy (gasoline & electricity)



Commodities (apparel, vehicles, household furnishings, recreation)

Shelter

Medical expenses

Transportation (vehicle insurance & maintenance, airfare)



Consumer Price Index (CPI)





Personal Consumption Expenditures (PCE)

- Complied by Bureau of Economic Analysis
- Included in personal consumption component of GDP
- Measures prices on goods and services for all households and nonprofits
- Broader basket of goods and adjusts for consumer behavior
 - Substitution of goods
 - Month to month or quarter to quarter updates
- PCE and core PCE (excluding food and energy)



Personal Consumption Expenditures (PCE)





Personal Consumption Expenditures (PCE)

Durable Goods (motor vehicles & parts, household goods, recreational goods, others)

Nondurable goods (food & beverages – off site, clothing & footwear, gas & energy, others – pharmaceuticals, games, household supplies, personal care)



Services (household consumption – housing & utilities, healthcare, transportation services, recreation services, food services, accommodations, financial services, other – communication, education, professional, personal



Personal Consumption Expenditures (PCE)





Differences between CPI and PCE

- CPI historically reported higher levels of inflation
- Different basket of goods included in each index
 - CPI measures prices paid by households
 - PCE includes expenditures on behalf of households
- Weighting of the basket of goods varies
 - CPI based on consumer surveys and data
 - PCE based on business surveys and data
- PCE can be adjusted more quickly



Other Labor Related Measures

- ADP Private Payrolls
 - Released Wednesday before Employment Situation
 - Change in private payrolls for the month
- Personal Income
 - Bureau of Economic Analysis data published monthly
 - Includes disposal income and savings measures
- Initial Claims
 - Measures individuals filing for federal unemployment insurance
- JOLTS
 - Job Openings and Labor Turnover Survey
 - Unmet demand for labor



Other Price Related Measures

- Retail Sales
 - Census Bureau publication
 - Control Group
 - Construction of the Personal Consumption Expenditure (PCE) series
 - Consumer represents ~70% of U.S. GDP
- Producer Price Index (PPI)
 - Bureau of Labor Statistics data
 - Measure of inflation based on input cost to producers
- Home sales and prices



Additional Monthly Releases

- GDP and components
 - International trade
 - Construction
 - Durable goods
- ISM
 - Manufacturing and non-manufacturing
 - Measures activity and includes labor indicator
- Consumer surveys
 - Michigan
 - Survey of consumer expectations
- Federal Reserve Surveys and Indices
 - Philadelphia, Chicago, Richmond, Dallas

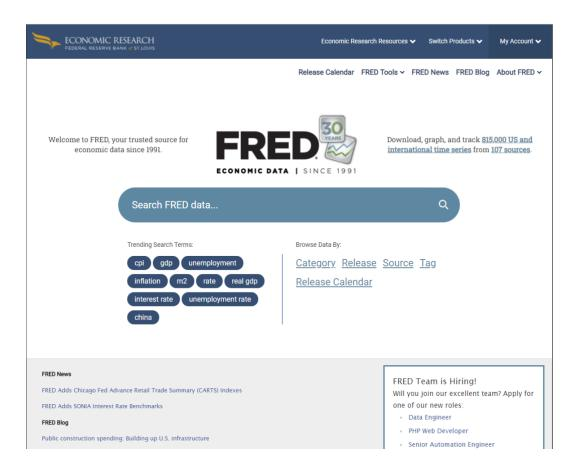


Data Sources

- Bureau of Labor Statistics
 - Employment Situation
 - CPI
 - PPI
- Bureau of Economic Analysis
 - PCE
 - Personal Income
 - GDP
- U.S. Census Bureau
 - Retail Sales
- Federal Reserve

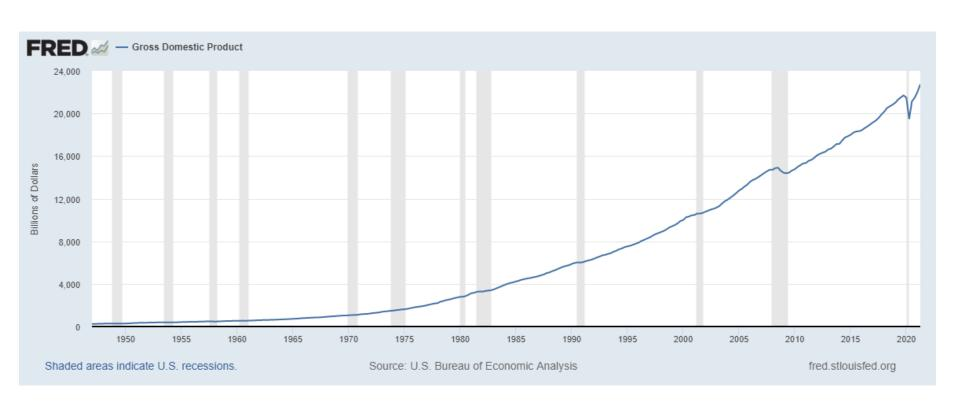


Federal Reserve Economic Data (FRED)



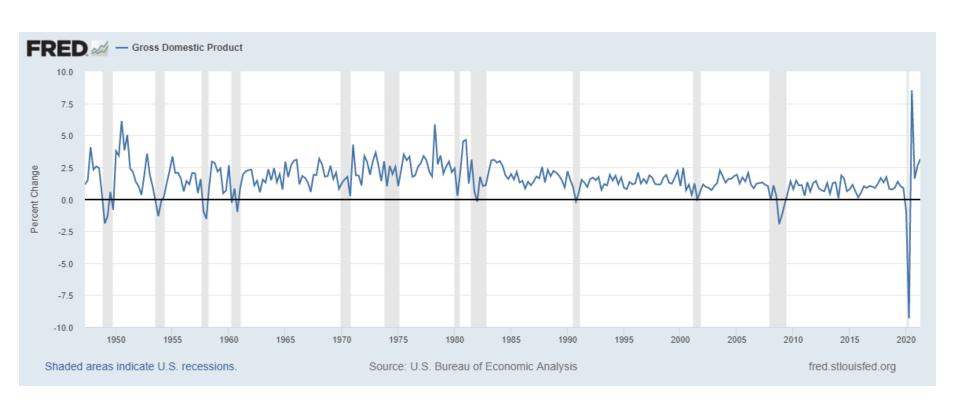


U.S. GDP - Billions of Dollars






U.S. GDP - Percent Change



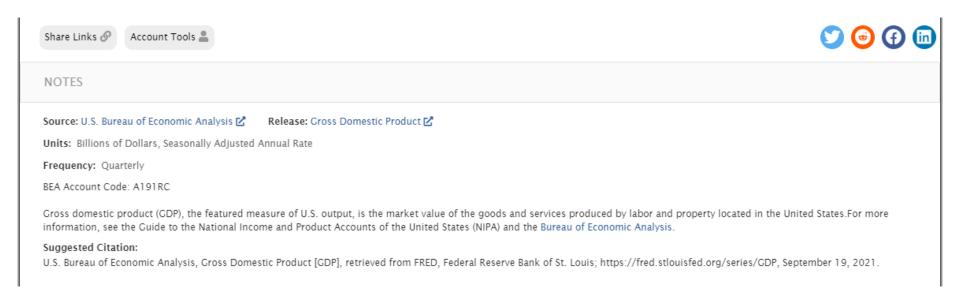


U.S. GDP - Percent Change





U.S. GDP - Notes





Other Helpful Data Sources

- Ohio Labor Market Information (LMI)
- Ohio Office of Budget and Management Monthly Report
 - Economic summary and Revenue



Questions?





Contact

Jordan Peters

Manager (614) 987-1687 jordan.peters@bakertilly.com



Baker Tilly Municipal Advisors, LLC is a registered municipal advisor and controlled subsidiary of Baker Tilly US, LLP, an accounting firm. Baker Tilly US, LLP trading as Baker Tilly is a member of the global network of Baker Tilly International Ltd., the members of which are separate and independent legal entities. © 2021 Baker Tilly Municipal Advisors, LLC